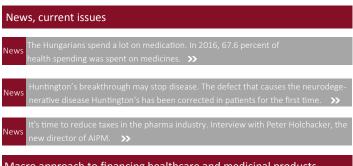


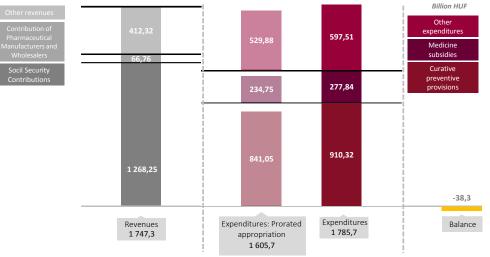
Actualities of the Hungarian pharmaceutical financing market

No. 11, Issue V. 2017 Published: 20/12/2017



Macro approach to financing healthcare and medicinal products

Balance of the Health Insurance Fund, October 2017



Source: Healthware analysis based on NHIFA data

Decision-making index, October 2017 6/153 Legislation Legislation Activity of Parliament 21/153 NIHIFM decisions

Product offering

Survey of references, meta – analysis

We collect the available information, evidence in related articles, directives, studies, research.

As the first step of systematic research of the scientific literature we define the relevant keywords. Then we present the evidence charts, it is followed by organization and comparative analysis.

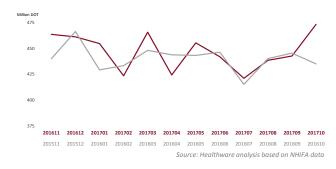
Meta - analysis

We are able to make an exact summary of the results with statistical methods, which is based on the systematic research of scientific literature that led to compiling the parameters of evidence charts.

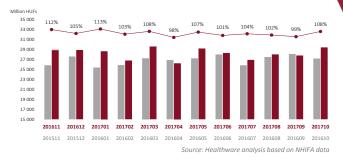
More details: link

Dynamics of the sales/circulation of prescription-only-medicine

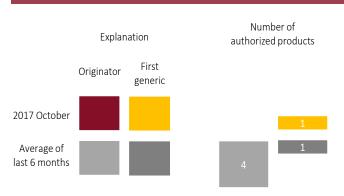
Pharmacy DOT turnover



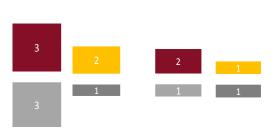
Pharmacy reimbursement turnover



Changes to subsidized medicinal product categories, October 2017



Applications for Number of reimbursement reimbursed products



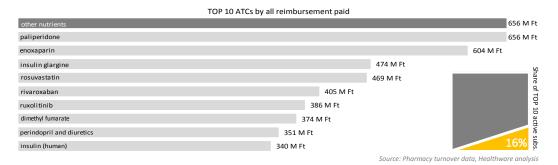
Source: Healthware analysis based on NHIFA data

Actualities of Hungarian pharmaceutical financing market

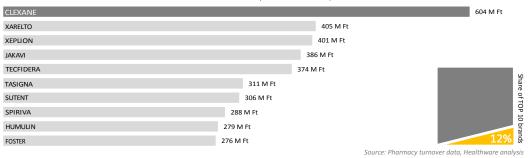
No. 11, Issue V. 2017 Published: 20/12/2017

Market data


Toplists of reimbursement and number of patients, October 2017



TOP 10 brands by all reimbursement paid



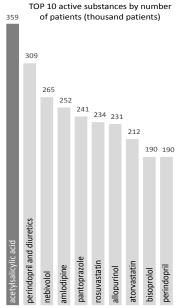
TOP 10 distributors by all reimbursement paid



Average number of medical sales reps



Source: NHIFA data, Healthware analysis



The new itemized procurement regarding the domestic health situation - Case study

The study has more serious statements about the performance and financing of the Hungarian healthcare system. We highlight some of these as quotations in our case study. We presented a detailed case study in our newsletter in November² about the Competing line procurement of temized accounted pharmaceuticals. This procurement affects the therapies of patients with lung-, colon-, prostate-and skin cancer. Between these, lung cancer is ranked 3rd, and colon cancer is ranked 6th in 2015 among the leading causes of death in Hungary by the country profile. In Hungary, after cardiovascular diseases, cancer is the second eading cause of death among men and women.

It is serious data itself, however, according to the study Hungary has the highest mortality rate of patients with cancer in the European Union. This gives a negative percep-tion about the foregoing efficiency of the supply system — especially in the aspect of amenable mortality — in the field of appropriate screening programmes, early diagnosis and the applied therapies and their availability.

Based on the new procurement instead of the optional alternative therapies, only the winner preparation of the open tender will be the option for the treatment of new patients. Therefore the scale of the applied therapies will get narrow except for the Named Patient Program and ongoing treatments. For example, in case of the non-small cell lung cancer, original pharmaceuticals containing gefittinib, afatinib, erlotinib have been launched in the procurement. From now on, only one formulation can be given as a default to peak patients.

The therapeutic differences between the certain prepara-tions are currently not recognized by the funder. But it's important to see, that the results so far could be achieved on a group with heterogeneous patient profile and with pharmaceuticals of different effect profile It is feared, that if

continue to be the leading causes of death"

"Since 2000, Hungary has had by far the highest mortality from

and cancer outcomes raise questions over quality of cancer care"

on cancer care would help achieve further progress in early detection and treatment, thereby increasing survival rates."

"Hungary reports among the highest mortality rates for both preventable cancers (e.g. lung cancer) and treatable cancers (e.g.

"The Hungarian health system is . Health spending per capita is among the lowest across the EU, and only about half the EU average (EUR 1 428 per capita in Hungary compared to the EU average of EUR 2 797)"

According to the report, health expenditures in Hungary are significantly below the EU average. The main argument of the National Health Insurance Fund of Hungary (NEAK) in favour of the competing line is the responsible management of public finances. The assessment of the budgetary impact of the measure is not possible in the absence of public data, it may even result in surplus outflow (e.g. failed tender offers, higher unit costs, we can legitimately ask if this is the right time to introduce a measure that may lead to reduction of available therapies and, consequently, decrease of chances of healing, only with tendering prices. It is aggravated by the fact that today all technical conditions (IT solutions on hardware and software side, appropriate methodologies, etc.) are given, which with the measuring and comparing of the effectiveness of therapies in real life would allow differentiated access and price bargain.

In this present situation, against the restrictive measures agreeing with the cited recommendation of the sudy increasing public spending on health care would be the goal improving survival rates by enhancing early detection and treatment.

https://ec.europa.eu/health/sites/health/files/state/docs/ chp hu hungary.pdf

² http://www.healthware.hu/files/newsletter/ HW_Hirlevel_2017_november.pdf