# Actualities of Hungarian

## pharmaceutical financing market

Newsletter

## News, current issues

- Legislations come into force from October 2013: ESzCsM Decree No.53/2004. (2013.11.20.); EüM Decree No.14/2007. (2013.11.16.); Gov. Decree No.284/19947. (2013.11.20.); Gov. Decree No.43/1999. (2013.11.20.)
- NEWS: "Possible ways of easing blind bidding rules" link
- NEWS: "Minister of State Szócska on the recent shift in healthcare" link
- NEWS: "Drugs vanishing from pharmacies" link
- NEWS: "Parliament debates healthcare bill" link
- STUDY: "Nielsen: OTC's retail sales increased by 10 percent" link

## Macro approach to financing healthcare and medicinal products

### **Balance of the Health Insurance Fund**

					Billion HUF	
		2013 original	2013			
Health Security Fund	2012. I-XII.	appropriation	I-X.	% of appropriation	% of last year	
Total of Budgetary Expenditures	1 791,3	1 804,3	1 486,3	98,9%	100,3%	
Curative preventive provisions	842,1	880,6	707,7	96,4%	101,9%	
Medicine subsidies	315,1	280,0	243,8	104,5%	93,1%	
Total Of Budgetary Revenues	1 744,3	1 804,3	1 542,8	102,6%	106,6%	
Social Security Contributions	854,2	727,0	635,4	104,9%	89,8%	
Contribution of Pharmaceutical Manufacturers and Wholesalers	75,0	49,0	50,7	124,2%	76,7%	
Balance	-47,0	0,0	56,5		-163,6%	

**Questionnaire survey** 

Ν 0

Many marketing and health economic analyzes require information beyond the data in literary publications, that correct and complete them. In our projects the more frequently planned longitudinal data collection, fact finding and new information generating researches could provide useful support in addition to ad hoc surveys. Main steps:

No.11, Issue I. December 2013

HEALTH WARE SULTING

Published: 16 December 2013

L

- Preliminary review and interpretation of the input parameters
- Establishment of questionnaire involving 1-2 local experts
- Finalization of the questionnaires and querying on larger sample
- Receiving replies, recording questionnaires, processing responses, statistical evaluation
- Validation of results with the help of a local expert
- Web Report transfer in Hungarian and English language

Downloadable document: pilify<sup>®</sup>) for the treatment of acute bipo-

More about the service: link

Product offering

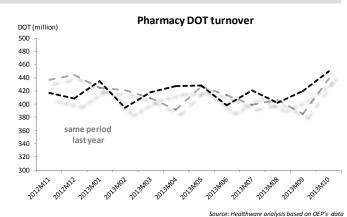
The 2013 budget counts with 0,7% increase in the expenditure and 3,4% increase in the revenues, while the balance is nil. The social security contribution is planned to be less with 15% than last year fulfilment, and this gap is filled with central budget contribution. The medicine subsidies plan are lower with 11% than last year expenses but higher with 2 billion HUF than last year budget plan.

In the first ten months of 2013 the Health Security Fund produced a significant surplus thanks to the higher revenues (+2,6%) and the lower expenses (-1,1%) compared to the original budget appropriation.

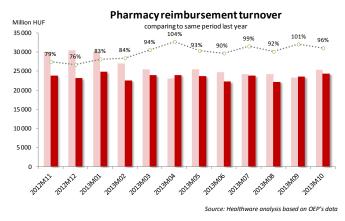
## Changes to subsidised medicinal product categories

Changes in the public drug list							
	2013	2013	2013	2013	2013	2013	2013
	July	Aug.	Sep.	Oct.	Nov.	Dec.	
Number of new products	11	15	23	18	37	42	348
Number of new Al	1	0	0	1	1	0	14
Number of delisted products	42	7	6	34	28	41	446
Prices							
Decrease	71	8	2	686	6	4	1 590
Increase	0	0	0	0	0	0	2

#### Dynamics of the sales/circulation of prescription-only-medicine







While the turnover of reimbursed medicines in pharmacies decreased by 1.6% in 2012 (measured in DOT), the total medicine subsidy of Health Security Fund was lower by 17%. The main causes of this saving were the reallocation of the drug budget (expensive therapies were transferred to the hospital budget), and the new process of reference price system which lead to significant cuts in prices and reimbursements.

Drug sales in the first nine months of 2013 was 1,8% higher than the same period last year, while the average reimbursement per DOT decreased thanks to the blind bid process in February and October, thus the reimbursement turnover is 6,8% below for this period compared to last year.

### HealthWare Consulting Ltd.

pharmaceutical market

No.11, Issue I. December 2013 Published: 16 December 2013



## Market data

Newsletter

#### Marketing authorisation information

2012	EMA	OGYI	2013 - Q3	EMA	OGYI	October 2013	EMA	OGYI
New brands	64	427	New brands	32	41	New brands	2	18
lew SKUs	798	4 2 3 0	New SKUs	226	345	New SKUs	30	175

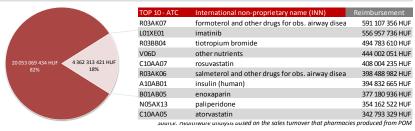
TOP10 MAH by all reimbursement paid in October 2013

		TOP 10 - MAH	Reimbursement
		Novartis Europharm Limited	1 318 409 807 HUF
		EGIS Gyógyszergyár Nyrt.	1 131 001 583 HUF
		Richter Gedeon Vegyészeti Gyár NyRt.	1 093 633 405 HUF
70 169 631 HUF 8 945 213 224 HUF	Eli Lilly Nederland B. V.	964 852 747 HUF	
	Novo Nordisk A/S	845 963 304 HUF	
63%		GlaxoSmithKline Kft.	805 811 460 HUF
	SANOFI-AVENTIS Zrt.	759 611 144 HUF	
		Boehringer Ingelheim International GmbH	703 078 932 HUF
	AstraZeneca Kft.	669 825 250 HUF	
		Teva Magyarország Zrt.	653 025 592 HUF
		sed on the sales turnover the	at pharmacies produced from POM

#### TOP10 BRAND by all reimbursement paid in October 2013

		TOP 10 - BRAND	Distributor	Reimbursement
		GLIVEC	Novartis Hungária Kft.	556 957 736 HUF
		SPIRIVA	Boehringer Ingelheim Pharma Gesellschaft m. b.	494 783 610 HUF
		SYMBICORT	AstraZeneca Kft.	406 528 948 HUF
		CLEXANE	SANOFI-AVENTIS Zrt.	377 180 936 HUF
20 732 908 874 HUF	3 682 473 981 HUF	SERETIDE	GlaxoSmithKline Kft.	336 636 849 HUF
85%	15%	HUMULIN	Lilly Hungaria Kft.	325 266 679 HUF
		RISPERDAL	Janssen-Cilag Kft.	317 743 598 HUF
		LANTUS	SANOFI-AVENTIS Zrt.	314 329 844 HUF
		SUTENT	Pfizer Kft.	288 498 675 HUF
		XEPLION	Janssen-Cilag Kft.	264 547 106 HUF
		Source. neu	unware analysis based on the sales turnover that pharmac	ies produced from POM

## TOP10 ATC by all reimbursement paid in October 2013



## Hungary's 2014 central budget bill, 2nd phase - Case study

The parliament reached the end of the second phase of the debating procedure of budget bill for 2014 by voting on the 2nd round of amendment motions. 3 out of the 73 new amendments are about the healthcare measures.



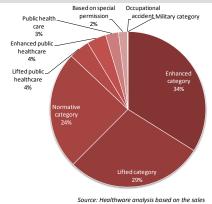
Dániel, Z. Kárpát MP of Jobbik (The Movement for a Better Hungary, far-right party) motioned to separate a 900 million HUF budget to ease burden of infertility couples (Number of motion: <u>12415/972</u>).

MPs of MSZP (Hungarian Socialist Party, left-wing) would address 1 billion HUF to the urgent renovation of health, educational and social institutions of Miskolc (Number of motion: <u>12415/990</u>).

## Average number of medical sales reps; 10/2013

All	1 808	
Medicinal products	1 542	
Medical aids	232	
Both	34	Source: Healthware analysis based on OGYI's

#### Drug reimbursement by legal title; 10/2013



turnover that pharmacies produced from POM

At the end Mihály Babák, MP of governing Fidesz montioned a technical amendment to rearrange the separated budget of Social support service site of Fejér Megyei Szent György Egyetemi Oktató Kórház from the social budget to curative-preventive healthcare budget(Number of motion: <u>12415/1018</u>).

Only the last amendment, motioned by Mihály Babák (Fidesz) was supported by the parliamentary committees and the government.

In the second round of amendments Parliament's budget committee submitted a package which expresses the government's motions however these are not concerning the Health Insurance Fund's or the healthcare's budget.