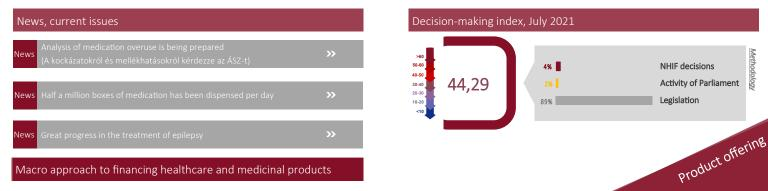
# Actualities of Hungarian pharmaceutical financing market

No. 9 Issue IX. 2021

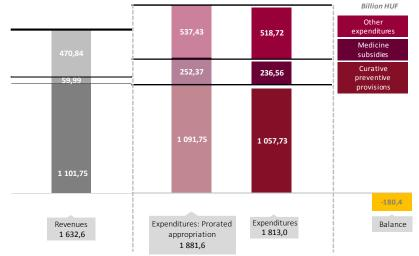
Newsletter

Published: 10/06/2021



Macro approach to financing healthcare and medicinal products

### Balance of the Health Insurance Fund, July 2021



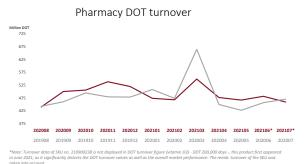
Source: Healthware analysis based on NHIFA data

# Market forecast

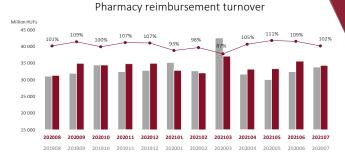
Healthware efficiently simulates market situations by developing and improving complex econometric models using economicalstatistical estimators. Based on these models Healthware forecasts turnovers and can provide various scenario analyses.

> For further information, please visit our website or contact our colleagues: link

### Dynamics of the sales/circulation of prescription-only-medicine

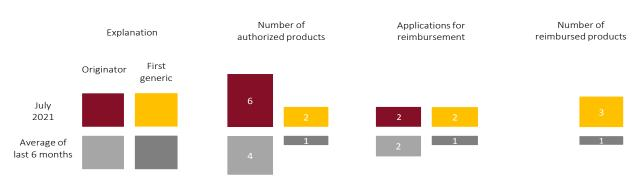


Source: Healthware analysis based on NHIFA data



Source: Healthware analysis based on NHIFA data

### Changes to subsidized medicinal product categories, July 2021



Source: Healthware analysis based on NHIFA data

Healthware Consulting Ltd.

## Actualities of Hungarian pharmaceutical financing market

Source: Pharmacy turnover data, Healthware analysis

No. 9 Issue IX. 2021 Published: 10/06/2021

#### Market data

rukszolitinib

palbociklib dimetil-fumarát

rivaroxaban

paliperidon szemaglutid

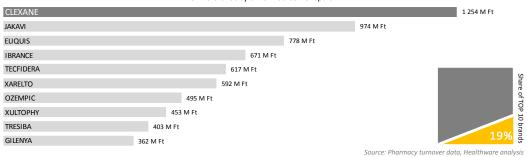
rosuvastatin

#### Toplists of reimbursement and number of patients, July 2021

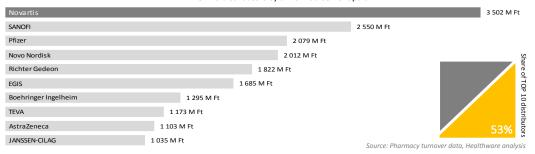


#### TOP 10 brands by all reimbursement paid

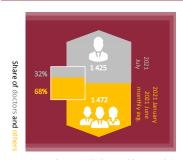
488 M Ft



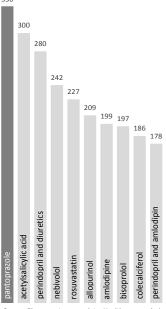
#### TOP 10 distributors by all reimbursement paid



### Average number of medical sales reps



TOP 10 active substances by number of patients (thousand patients)



Healthware analysis based on NEAK data

#### Budget implementation 2020 — Case study


1. table: Drug budget fulfillment (MHUF)	2019	2020	Absolute change	Percentage change
Drug reimbursment outflow	383 675	407 937	24 262	6,3%
NPP	26 442	25 698	-744	-2,8%
Financing high-value drugs	103 126	132 408	29 282	28,4%
Itemized accounting	79 303	110 816	31 513	39,7%
Special purchase	13 624	8 258	-5 366	-39,4%
Orphan drugs	10 199	13 335	3 136	30,7%
Total	40C 901	E40 24E	E2 E44	11.09/

at the beginning of 2020 the four ite

an increase of 55.1% compared to 2019 for the itemized accounting active substances under the NPP reimb

20 high-value therapies were included in the 'Orphan 2. table: Reimbursement of the

Overall, the 7.4% increase in payments related to pharmaceutical financing in 2019 was followed by an 11%





(HUF 101 576 million) increased by 10.3% compared to 2019

